
ftd



ABOUT FINER TIMBER DOORS

Finer Timber Doors is an Australian family business, which has been manufacturing quality cabinet doors and bench tops for the kitchen industry since 1994. Through unique craftsmanship, we produce quality specialty joinery, providing flexibility for personal taste and front doors that can create the ultimate first impression. With experienced staff and state-of-the-art machinery, we endeavour to manufacture and complete our products with exceptional standard and lasting quality. We strive to provide lasting value through our high standards in production and provide the care and detail to meet your requirements. At Finer Timber Doors, we do our best to always provide a courteous and prompt service.

"We aim to provide innovative, unique and stylish doors..."

FINER TIMBER DOORS GUARANTEE

Finer Timber Doors is an all Australian manufacturer, producing all our products on site. The company guarantees its cabinet doors against defects by design, workmanship and/or the use of faulty raw materials (fair wear and tear excluded).

Colour and grain variations occur naturally in timber and are not considered a defect. All timbers are colour matched by hand to achieve a consistent result. Structural failure due to excessive alteration or abuse is not covered by warranty. The guarantee does not extend in any way to workmanship or damage that has occurred during the handling and delivery.

All doors and tops are checked before leaving our premises. Finer Timber Doors agrees to repair or replace at its discretion, unfinished doors found to be defective within the meaning of this warranty and is limited to the purchase price of the originally supplied doors.

SOLID TIMBER DOOR PROFILES ~ SOLID BEAUTY RANGE

The very traditional range of solid timber doors.
All doors are supplied raw unless specified to be polished.



Tas Oak FTD1 Square/Square Edges

- Internally moulded
- Raised solid plaque



Blackwood FTD1
Arch/Pencil Round Edges



American Rock Maple FTD2
Square/Small Edge Mould

- Internally moulded
- Raised solid plague
- Half round mould



Sapele FTD2
Arch/Large Edge Mould



American Cherry FTD4
Square/Square Edges

- Internally moulded
- Solid with a groove in plaque







The timber doors shown are an indication only and do not mean you will receive the exact colour, as timber variation is very common.

SOLID TIMBER DOOR PROFILES



American White Ash FTD3
Square/Small Edge Mould

- · Internally moulded
- · Raised solid plaque
- Nuveau mould



Blackwood NFG FTD3
Arch/Stepped Pencil



NFG Messmate FTD14
Square/Square Edges

- Internally moulded
- Raised solid plaque
- Country life



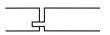
Tas Oak FTD14
Arch/Pencil Round Edges



Tas Myrtle FTD16 Square/Square Edges

- Internal square edged frame
- · Solid flush panel





The timber doors shown are an indication only and do not mean you will receive the exact colour, as timber variation is very common.

SOLID TIMBER DOOR PROFILES



Blackwood FTD18 Square/Pencil Round Edges

· Solid frame with a solid flush insert panel Note: We do not take any **GUARANTEE** for any movement that may occur with this particular design



American Walnut FTD19 Square/Square Edges

- · Internally moulded
- Sharp raised solid plaque

The timber doors shown are an indication only and do not mean you will receive the exact colour, as timber variation is very common.

- Modern profile
- DGI styles & rails or our standard styles & rails
- Square or Arch



American Walnut FTD19 Arch/Square Edges



Square/Square Edges



- Internally moulded
- Sharp raised solid plaque
- Modern profile



Red Gum Select FTD20 Arch/Square Edges



SOLID TIMBER DOOR PROFILES

VENEER TIMBER DOOR PROFILES ~ **MODERN SIMPLICITY**

Sleek and Stylish range of timber veneer doors. All doors are supplied RAW unless specified to be polished.



Tas Oak FTD21 Square/Davo Mould - Square Edges

- · Internally moulded
- Raised solid plague
- Similar to FTD 1 plaque (smaller mould)
- Davo styles & rails



Tas Oak FTD21 Arch/Square Edges



Danta FTD6
Square/Square Edges

• Internally moulded with 5.5mm ply plaque



Danta FTD6 Arch/Square Edges



Jarrah FTD7 Square/Square Edges

• Internal square edged frame with 5.5mm ply plaque







VENEER TIMBER DOOR PROFILES



Jarrah FTD7 Arch/Square Edges

• Internal square edged frame with 5.5mm ply plaque



• Internal large bevel edged frame with 5.5mm ply plaque

Tas Myrtle FTD13 Square/Square Edges

· Rounded or square edges



Tas Myrtle FTD13
Arch/Square Edges



New Guinea Rosewood FTD15 Square/Square Edges



New Guinea Rosewood FTD15 Arch/Square Edges

• Internal small bevel edged frame with 5.5mm ply panel





PLY

The timber doors shown are an indication only and do not mean you will receive the exact colour, as timber variation is very common.

VENEER TIMBER DOOR PROFILES

VENEER WITH BOLECTION MOULD TIMBER DOOR PROFILES ~ VISUALLY INSPIRING

The heritage designs provide a complete visual experience. All doors are supplied raw unless specified to be polished.



Silky Oak FTD17 Square/Square Edges



Silky Oak FTD17
Arch/Square Edges



Jarrah FTD8 Square/Square Edges

• Internal square edged frame with 5.5mm ply panel & 22mm bolection mould



Tas Oak FTD5
Square/Square Edges

 Internal davo styles & rails edged frame with 5.5mm ply plaque & 22mm bolection mould on face of frame



Tas Oak FTD22

Square/Square Edges

- Internal square edged frame with 5.5mm ply plaque & farmhouse bolection mould
- Top and bottom rails: 85mm
- Styles: Standard 63mm







PLY

The timber doors shown are an indication only and do not mean you will receive the exact colour, as timber variation is very common.

• Internal small pencil round frame with 5.5mm ply plaque

LINING BOARD TIMBER DOOR PROFILES ~ UNIQUE AND DESIRABLE

The country design of doors provide a long lasting impression. All doors are supplied raw unless specified to be polished.



Baltic Pine FTD11 Square/Square Edges — Regency

- Internal square edged frame with 22mm bolection mould
- Regency or V-Groove



Blackwood FTD9 Square/Square Edges — V-Groove



Blackwood FTD9 Arch/Square Edges — V-Groove





Tas Oak FTD10 Square/Square Edges — V-Groove

- · Internally moulded with lining board
- · Regency or V-Groove



Western Red Cedar FTD10 **Arch/Stepped Pencil** — Regency









The timber doors shown are an indication only and do not mean you will receive the exact colour, as timber variation is very common.

FRAME ONLY DOORS

Available in most profiles.

COLONIAL BAR DOORS



Blackwood FTD12

Square/Square Edges - Four Section Door

- Colonial Bars
- Square or Arch: Rebate = 13mm
- Available in sections: 4, 6 or 8
- Bolection Mould Doors FTD8, FTD11 and FTD22 will be made as the above Colonial Bar Mould.

The timber colours shown are an indication only and do not mean you will receive the exact colour, as timber variation is very common, while each piece is unique.

Finer Timber Doors provide a wide range of timber species to assist you with your personal requirements. If a timber is not listed, please contact our office for availability and price.

All timbers are graded in accordance to Australian Standards.

A limited amount of interesting natural growth characteristics: gum veins pockets, knots, colour streaks, cracks and grub holes.

Natural Feature Grade Timbers (NFG) Available:



NFG Red Gum



NFG Messmate



 NFG Tasmanian Oak/ Victorian Ash



NFG Blackwood

All of our products are available in a variety of timber species and colour ranges.



Also available:

- Silky Oak
- Celery Top Pine
- Blackbutt
- Hoop Pine
- Oregon
- Rock Maple

The timber doors shown are an indication only and do not mean you will receive the exact colour, as timber variation is very common.

BENCHTOPS

Our solid timber benchtops provide a warm feel, while creating an elegant finish. We supply benchtops in a range of timbers suitable for all areas, including kitchens, bathrooms, offices and laundries. All our tops are made at our premises and made to order.

We offer a range of thickness (20mm, 32mm, 38mm & build-ups) and lamination sizes. Standard and recommended lamination size on most timbers is 90mm. A range of different Edge Profiles are available for our benchtops, please enquire within.



32mm thick (small pencil round top & bottom edges)



32mm thick (small pencil round top & bottom edges



38-40mm thick (square edges)



Edge Profile Choices:







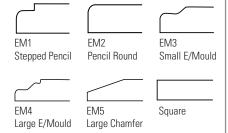


Stepped Pencil

MOULDINGS

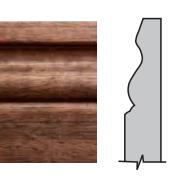
Edge Mouldings

A choice of edge moulding to the outside of your doors. Not specified, doors will be finished with square edges.



Skirting Mouldings

A decorative skirting to finish the room with style. The height is variable.



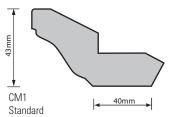
Bolection Mouldings

Standard in doors FTD 8, FTD 5 and FTD 11 is 22mm. Also available on request is the 32mm Tudor Mould.

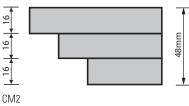
Cap Mouldings

Two decorative capping mouldings are available.









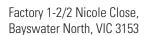




Extra Services

- Polishing & Staining
- Sanding
- Specialty Joinery
- Front & Entrance Doors
- External & Internal Bi-Fold Units
- Specialty Timber Windows

For more information, please refer to our website.



- T 03 9761 6939
- F 03 9761 6949
- W www.finertimberdoors.com.au
- E enquiries@finertimberdoors.com.au



ftd